TWENTY YEARS OF DATA ON CHINA'S AFRICA LENDING

Kevin Acker and Deborah Brautigam

Outline

- Briefing Paper: "Twenty Years of Data on China's Africa Lending"
 - Scale
 - Borrowers
 - Lenders
 - Resource-Backed Loans (RBLs)

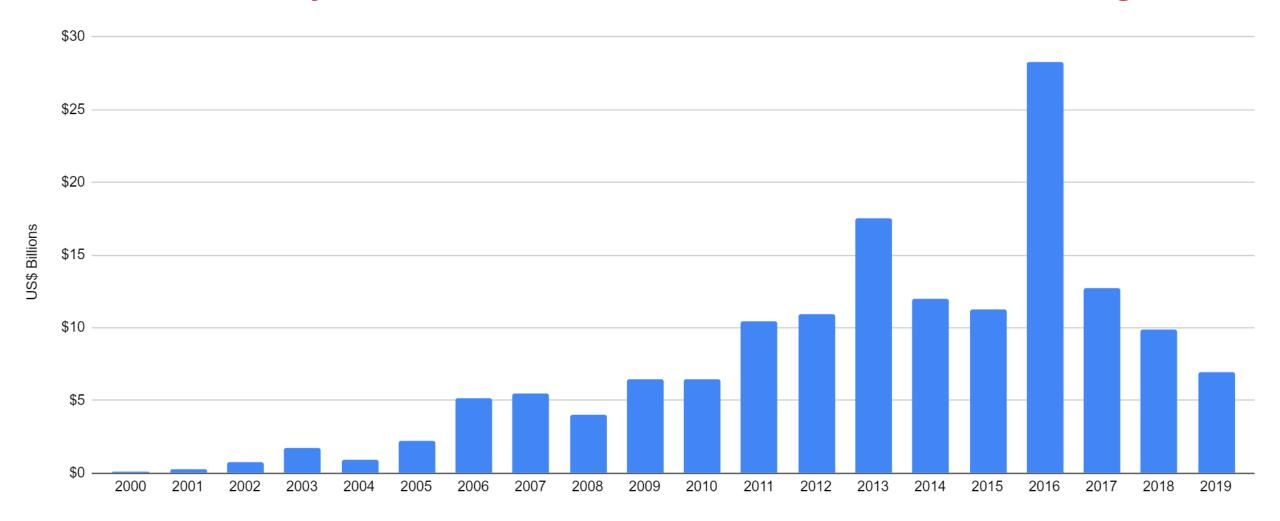






SCALE

Scale: Twenty Years of Data on China's Africa Lending



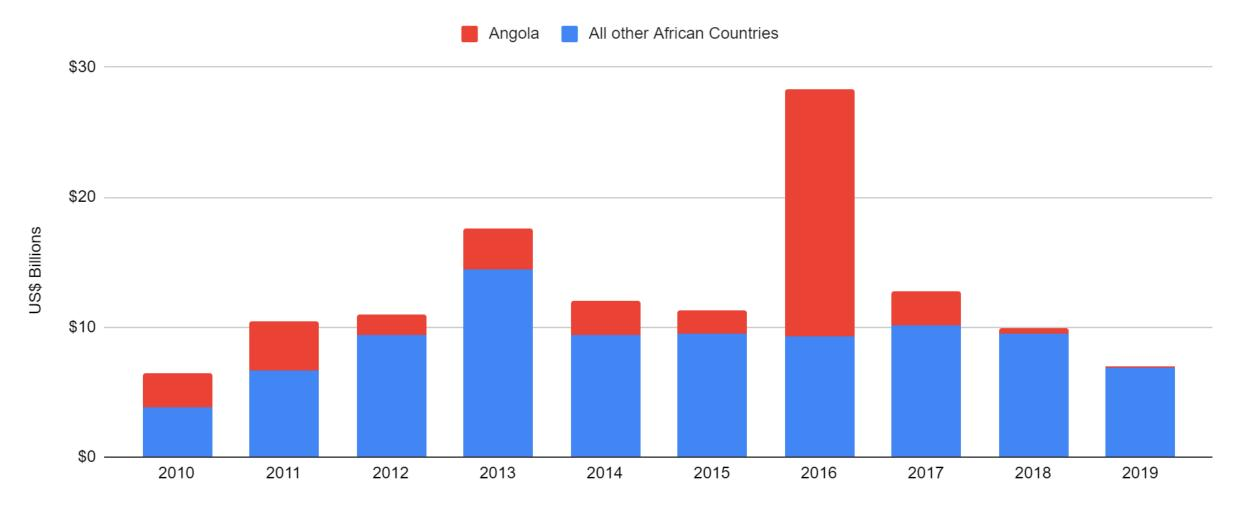
Source: CARI Data







China's Lending over the past decade: Angola vs. the Rest



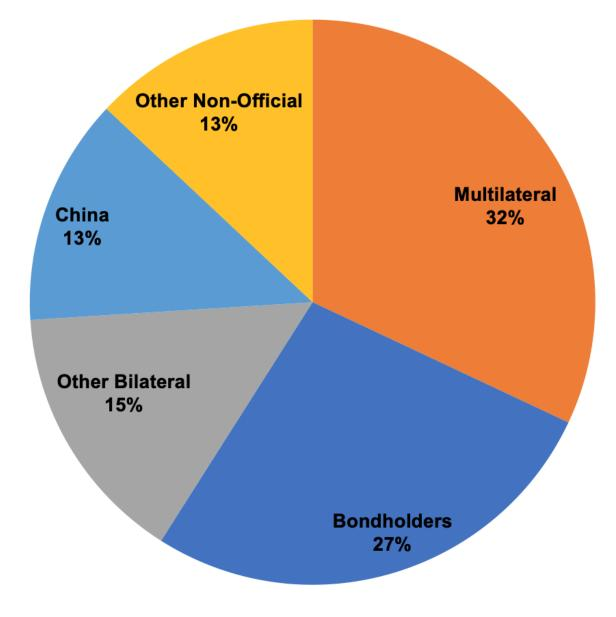
Source: CARI Data







China's
Lending in
Comparative
Perspective:
African Debt
by Creditor

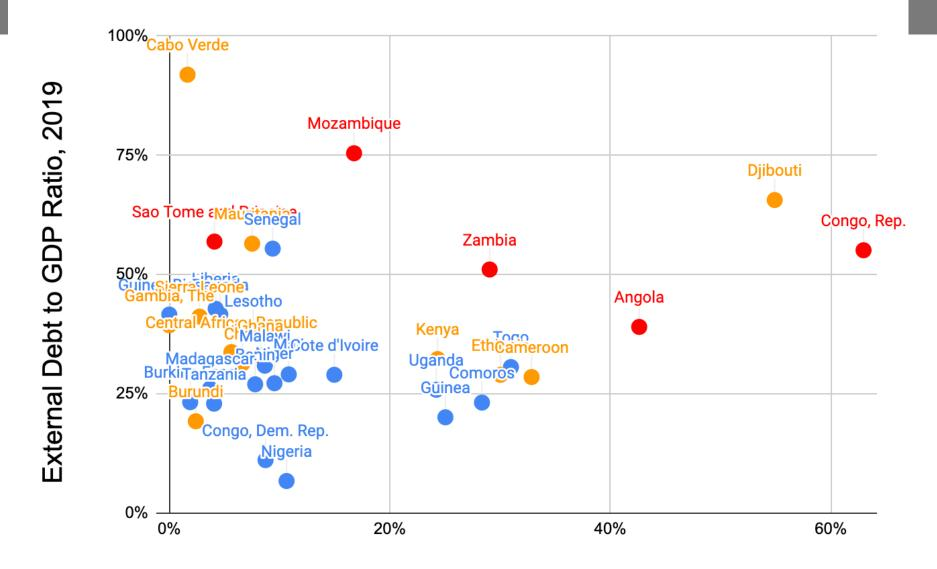






Source: WBIDS





Debt to All China as % of Total External Debt, 2019









BORROWERS

Avoiding Risk: Debt Relief and Lending

Country (Borrowers over US\$ 1 Billion)	Year of Pre-Covid Debt Relief (2015- 2019)	Commitments 2010- 2018	Average Commitments per year, 2010-2018	Commitments 2019
Angola	2016 (Refinancing)	\$37 Billion	\$ 4 Billion	\$106 million
Ethiopia	2018	US\$ 11 Billion	\$1.2 Billion	
Cameroon	2019	\$5.6 Billion	\$629 Million	\$98 million
Republic of Congo	2018-2019	\$4 Billion	\$440 Million	
Mozambique	2017	\$2.4 Billion	\$270 Million	
Djibouti	2019 (MOU)	\$1.8 Billion	\$200 Million	









Who's borrowing in 2019?

2010-2018		2019		
Country	Signed Commitments	Country	Signed Commitments	
Angola	US\$ 37 Billion (US\$ 4 billion avg per year)	Ghana	US\$ 1.25 Billion	
Ethiopia	US\$ 11 Billion (US\$ 1.2 billion avg per year)	South Africa	US\$ 1.24 Billion	
Zambia	US\$ 9 Billion (US\$ 1 billion avg per year)	Egypt	US\$ 1.2 Billion	
Kenya	US\$ 8.3 Billion (US\$ 920 mil avg per year)	Côte d'Ivoire	US\$ 671 Million	
Nigeria	US\$ 5.6 Billion (US\$ 620 mil avg per year)	Nigeria	US\$ 550 Million	

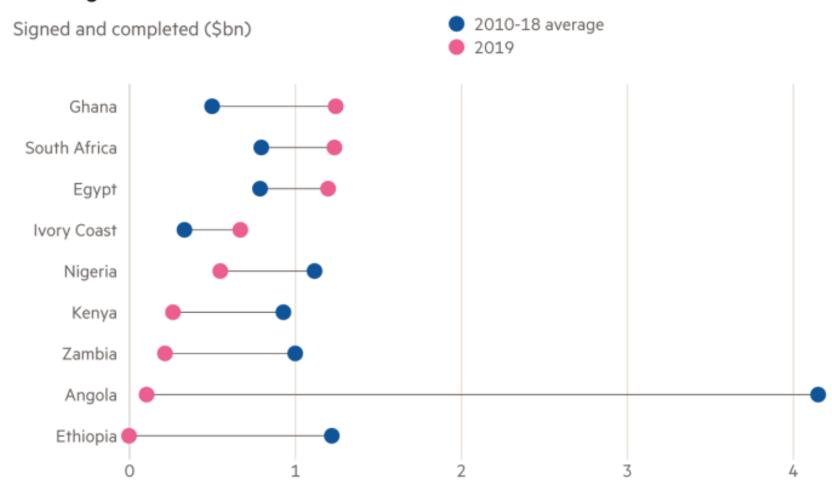
Source: CARI Data







Shifting focus: China's loan commitments to African countries



Includes only top five recipients from each period Source: China Africa Research Initiative

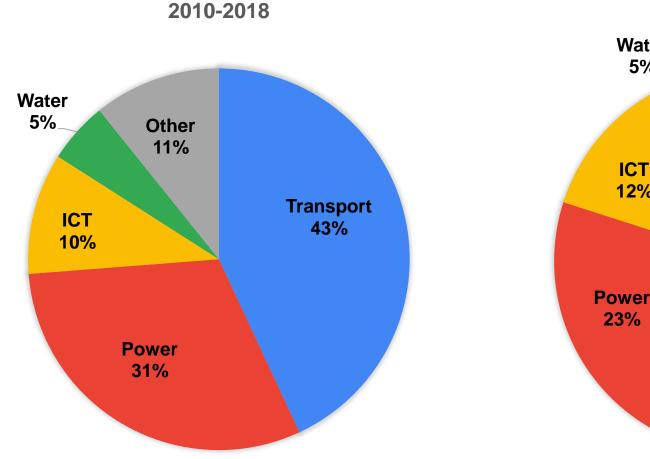
Source: FT, using CARI Data

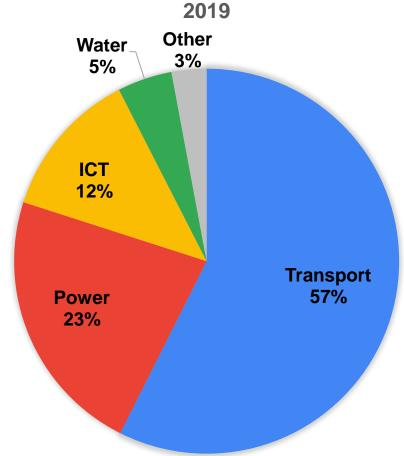






China's Lending for Infrastructure*: 2010-2018 vs 2019



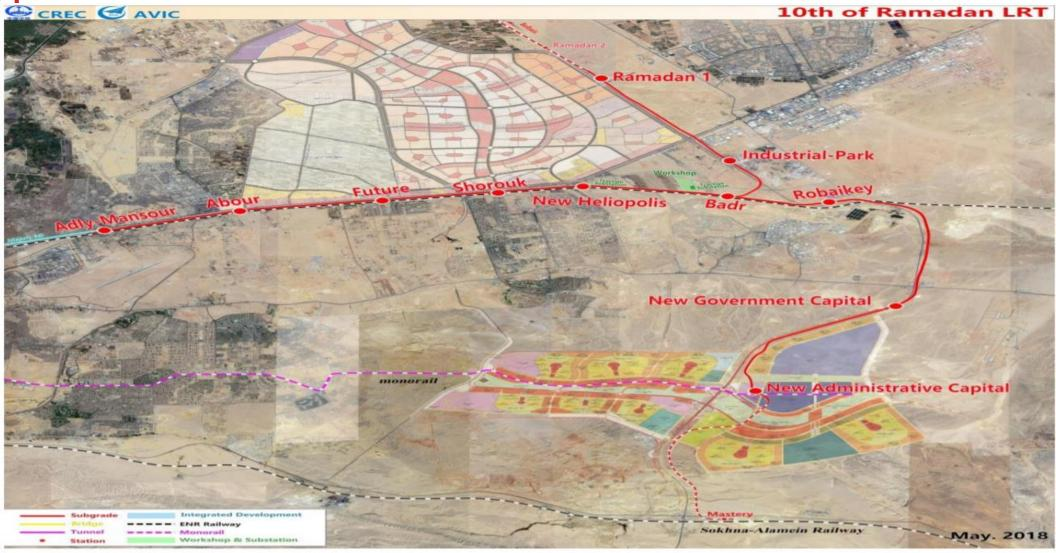


Source: CARI Data; *Other includes manufacturing, social housing, hospitals, schools and loans for projects

across multiple infrastructure sectors



Egypt: \$1.2 billion 10th of Ramadan LRT









South Africa: US\$ 600 million for the Medupi Power Station









Nigeria: Lekki Port









Ivory Coast: \$290 million Gribo Popoli Hydropower Project



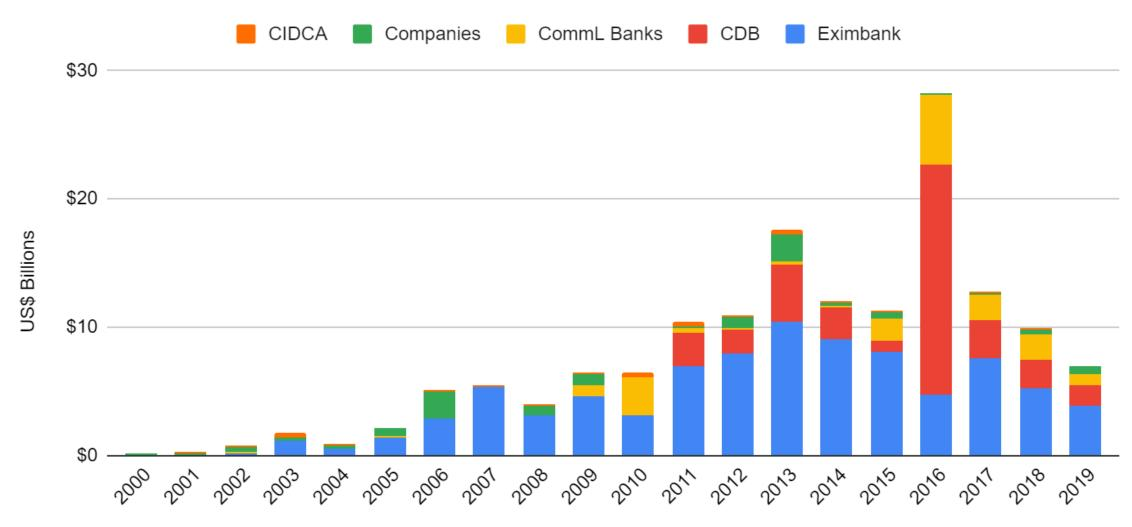






LENDERS

China's Lending by Financier

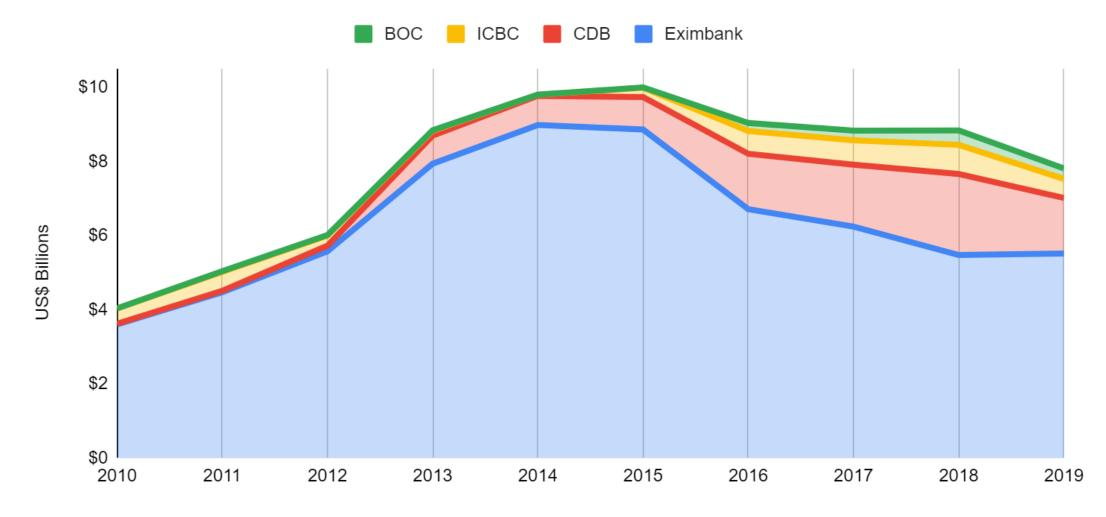


Source: CARI Data





Commitments to Africa* from China's Big 4 Overseas Lending Banks



Source: CARI Data; *Excluding Angola, and over a 3-year rolling average















TBEA 特变电工

AVIC

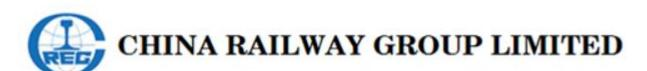








YUNNAN CONSTRUCTION ENGINEERING GROUP CO.,LTD.





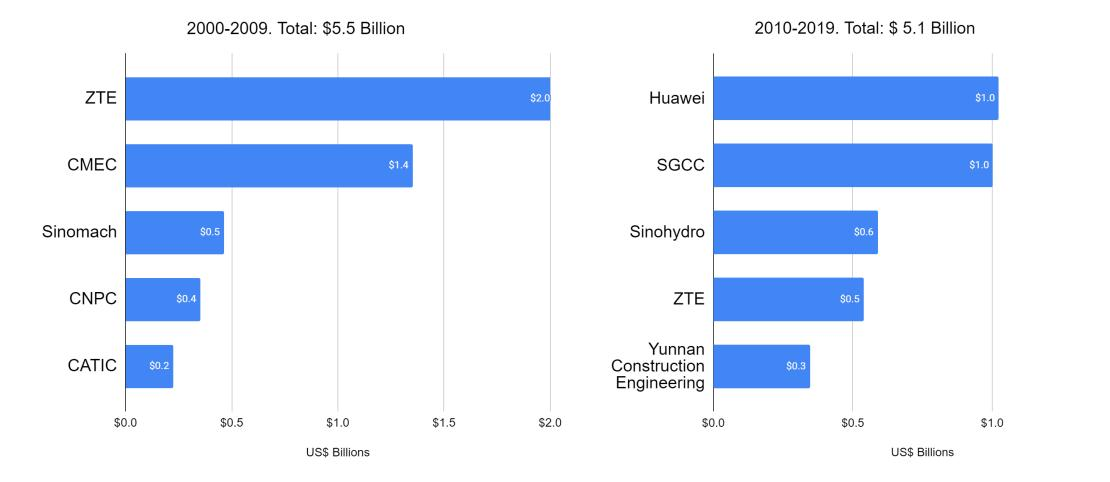






Source: SAIS-CARI Data

Supplier's Credits









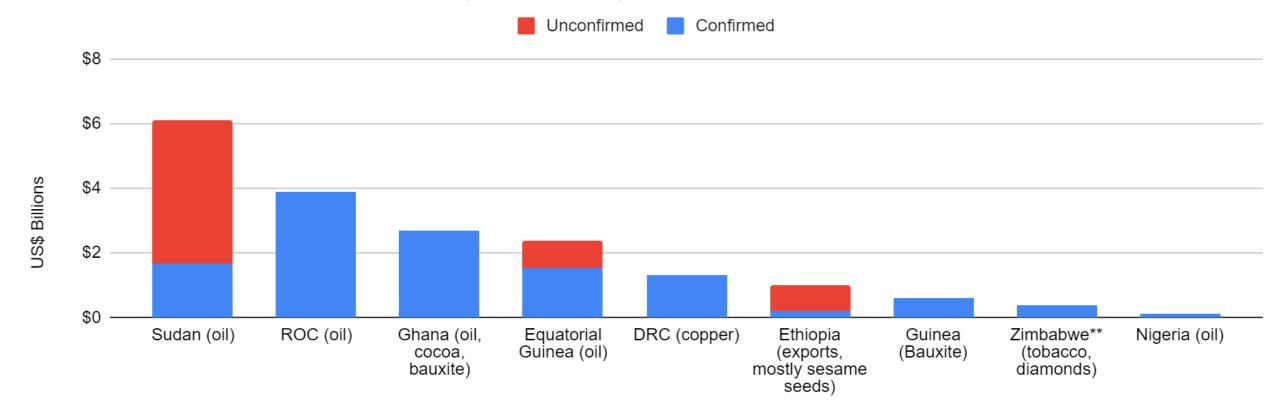


\$1.5

RESOURCE-BACKED LOANS (RBLS)

The Scale of RBLs: Who and What?

Resource Backed Loans to Africa*, 2000-2019, US\$ billions



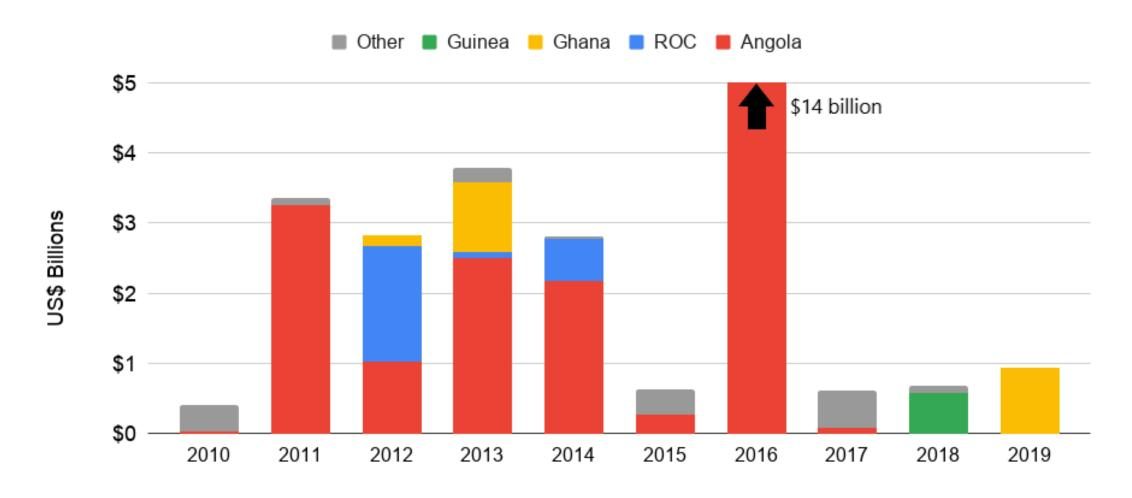
Source: CARI Data; *Excluding Angola







RBLs by Country, 2010-2019











RBLs in 2019: Sinohydro Bauxite Backed Ioan to Ghana



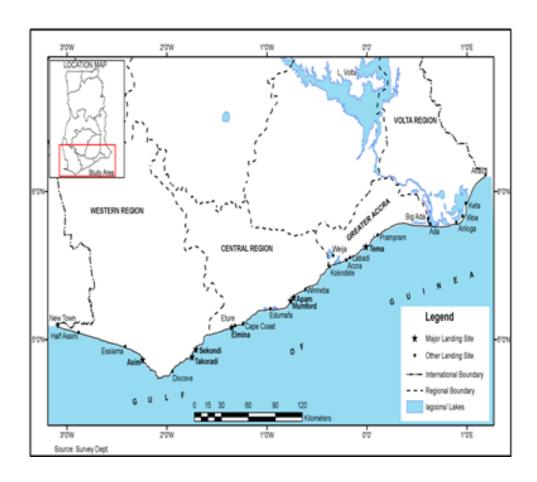








CDB Oil-Backed Line of Credit to Ghana



4.0 PURPOSE OF THE THIRD SUBSIDIARY AGREEMENT

The Purpose of the Third Subsidiary Agreement is to draw funds from the Master Facility amount to undertake the Coastal Fishing Landing Sites Project in Ghana.

5.0 TERMS OF THE THIRD SUBSIDIARY AGREEMENT

The terms are as follows:

Project Amount: US\$208,000,000

GOG contribution: US\$32,750,000 (US\$31.20 Million for the

project and US\$1.55 Million for Sinosure premium)

FACILITY AMOUNT: US\$185,570,000 (US\$176.80 Million for

project and US\$8.77 Million for Sinosure premium)

Tenor : 9 years Grace period : 3 years

Interest rate : 6M Libor + 2.85% p.a.

Commitment fee : 1.00% p.a. DSRA : 1.3times

All-in-cost : 6.10% p.a. (i.e. applying 6M Libor of 2.86%)

Source: Ghanaian Parliament

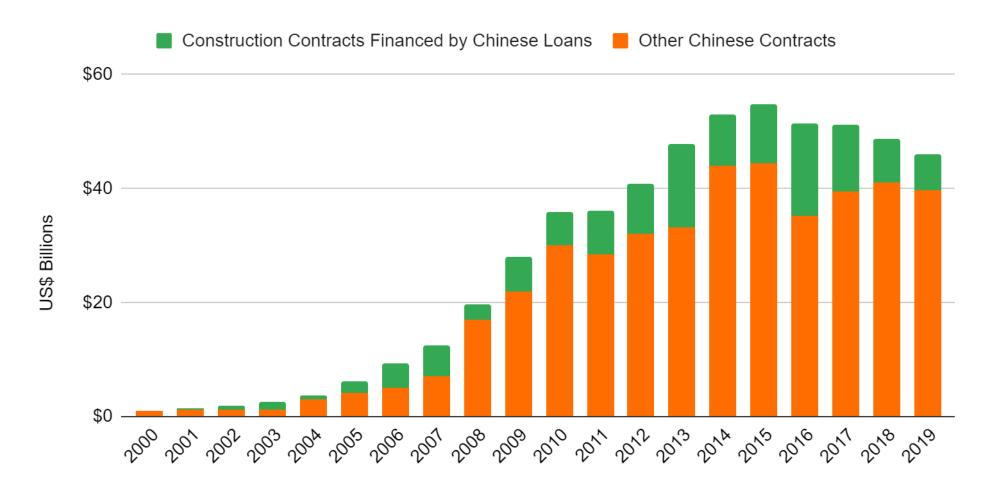






DATA HIGHLIGHT: CONTRACTORS

Chinese Construction Contracts in Africa, 2000-2019



Source: National Bureau of Statistics of China, CARI Data







Top 10 Contractors on Chinese Ioan financed projects in Africa, 2000-2019

Rank	Contractor	Loans Supporting Contracts	Rank	Contractor	Loans Supporting Contracts
1	Sinohydro Ltd.	\$15.4 Billion	6	China Gezhouba Group Company Ltd. (CGGC)	\$5.2 billion
2	China Road and Bridge Corporation (CRBC)	\$11.2 Billion	7	China Harbour Engineering Company Ltd. (CHEC)	\$4.3 billion
3	China Civil Engineering Construction Corporation (CCECC)	\$6.9 billion	8	Zhongxing Telecommunication Equipment Corporation (ZTE)	\$4 billion
4	Huawei Technologies Co., Ltd.	\$6.7 billion	9	China Communications Construction Company, Ltd. (CCCC)	\$3.9 billion
5	China Machinery Engineering Corporation (CMEC)	\$6.6 billion	10	Aviation Industry Corporation of China (AVIC)	\$3.3 billion

Source: CARI Data







Thank you to everyone who worked on this project

2020-2021 RA Team: Alex Hardin, Hope Marshall, Keyi Tang, Reed Piercey, Samuel

Croy, Xier Li, Yinxuan Wang

Former RAs:

ACKER Kevin ALVAREZ Vanessa

ATKINS Lucas

BI Hanning

BRODSKY Bonni

BUSHONG LINK Jordan

CADAVAL MARTINS Julia

CHAKRABORTY Ritodhi

CHAN Beverly

CHEN Yanning

CHEN Yunnan

CHEN Yuting

CHOI Jiwoon (June)

CLEAVES Samuel

COLOMBINI, Paul

EDDEB Sundous

EOM Janet

FOSTER Marie

GE Yongrui

GIONET David

GONG Lijia

HALL-EASTMAN Jonathan

HANNA Hala

HARDIN Alex

HOBBES, Hans

HU Di

HUANG Yufan

HWANG Jyhjong

JANIK Sierra

KLINK Melissa

LI Yuan

LI Ziyue

LIANG Xingni

LIU Zhao

LU Nancy

MAUNGANIDZE Nicollette

MAZZOCCO Ilaria **OLIVIER Meghan**

OPUTU Dafe

OSUOBENI Tarela

PENG Shen

REN Yi

SCHLOSSER Noah

SHEN Yingjiao

SOLANO-WARD Daniela

SONOU Medesse Raissa

TANG Keyi

TANG Xiaoyang

TUGENDHAT Henry

WEN Tao

WU Jinxin

WU Po-Kuan

XIA Ying

JOHNS HOPKINS

XU Zhenkun

YANG Jingchen

YANG Jinxin

YANG Qian

YU Lingyan

ZHAN Chengrui

ZHANG Hao

ZHANG Jingyi

ZHANG Kun

ZHANG Lu

ZHANG Yujin

ZHANG Yuting

ZHENG Shuwen

ZHOU Siqi

ZHOU Taili

ZHU Kexing

ZHU Yuanli

ZU Yiming

